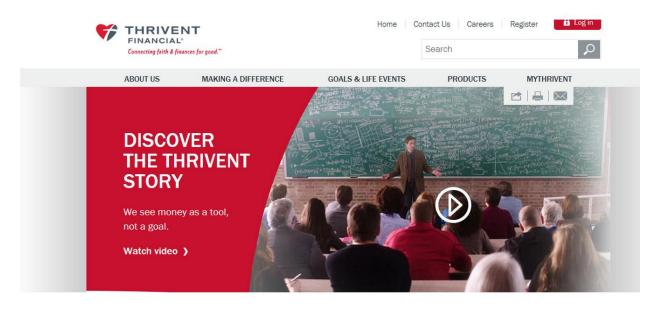
HOW TO APPLY FOR AN ACTION TEAM

You do need to be registered on Thrivent.com to sign up for an Action Team.

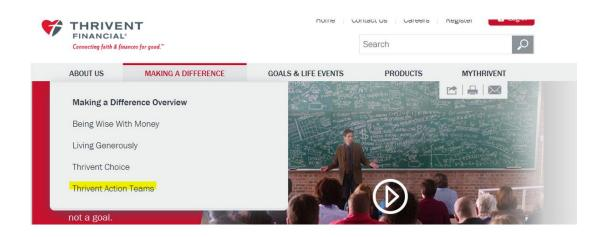
Step 1 – Go to https://www.thrivent.com/ and log in.



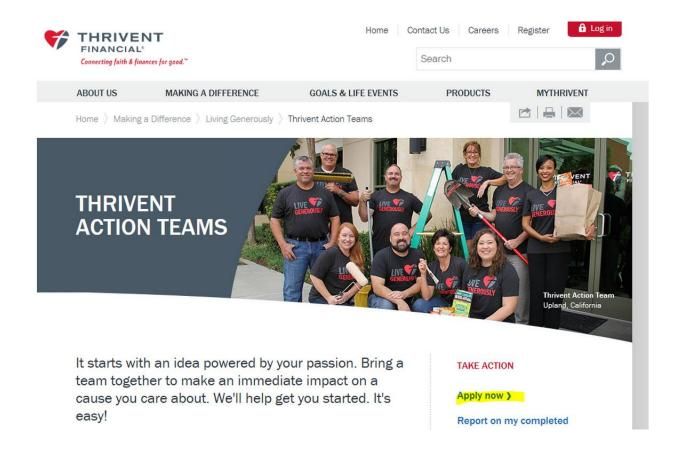
Step 2 – After logging in, Click on the Making a Difference tab



Step 3 - Choose "Thrivent Action Teams"



Step 4 - On the next page, on the right, click on apply now.



Step 5 – The next page will show you existing projects or projects that you have previously completed. At the bottom of the page, you may enter the date of the project that you wish to apply for.

Request a Project You can lead up to two projects in a calendar year. Enter your anticipated project date to verify if you are eligible.
Enter Project Date:
Submit

It needs to be over 21 days away to give us time to get the items to you and less than 120 days.

The next page is the application. Please complete within 30 minutes to avoid it timing out. If members need any assistance, call <u>800-847-4836</u> and ask for Fraternal.